

Environmental Management Information Systems

Ana Fernandez Missy Black



Who is CCE

- We're the largest bottler in North America of carbonated soft drinks
- We are also the largest bottler in the entire Coca-Cola system
- CCE is a company consisting of many companies

Challenges

- Changing the cultural mindset
 Centralized VS Decentralized ?
 No previous utility management program
 Standardization of utility data (water, water and sewer, etc...)
- Management 'buy-in'

Why CCE needed an EMIS program...

- Obtain purchasing power for all utilities based on usage and cost data.
- Provide data collection for conservation opportunities
- Provide cost-benefit analysis
- Provide utility data to The Coca-Cola Company for the Annual Environmental Report

How to convince management to invest in EMIS...

Pilot Pilot Pilot
Measure the numbers at one location and work with them to conserve and save

Brag Brag BragReport the findings

Keep up the momentum
Network within your company with other departments, e.g. procurement
Go to workshops - like NAEM - for ideas

What can this program provide your company?

- Third party bill payment
- Utility management tool
- Trending reports
- Graphs
- Consolidated data

Benefits of Utility EMIS

- Central repository for utility data
- Ability to standardize data via reporting and graphs
- Could be more cost effective to manage external vs. internal
- Provides data for Key Business Indicators

 CO\$T saving opportunities are unavoidableForces plants to look at and do something about consumption

Limitations of Utility EMIS System

 The database is only as good as the data entered:

Garbage In = Garbage Out

 Initial set up of system can be time consuming and very labor intensive

Implementation of EMIS

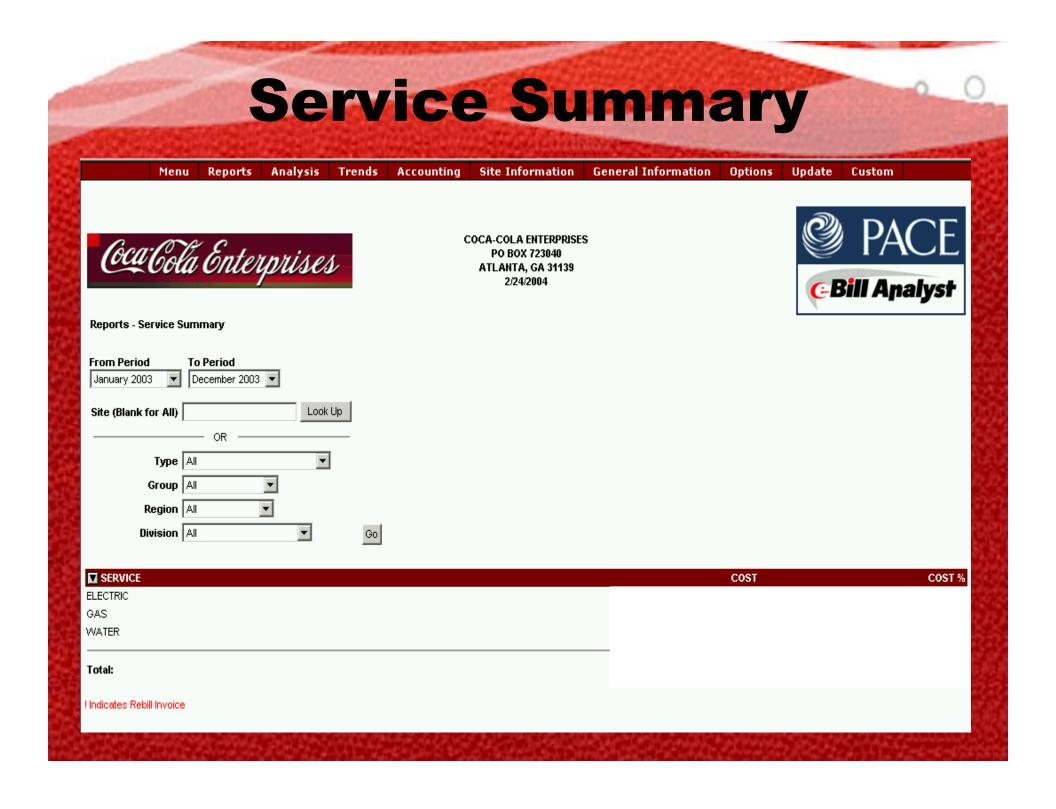
What did CCE have to do?

- Gather a month's worth of invoices in hardcopy form
- Luckily, invoices were going to one repository
- Not so lucky, only hardcopies were available
- Provide a facility address list that corresponded to all utility service addresses
- Confirm and correlate utility service company lists with CCE account numbers

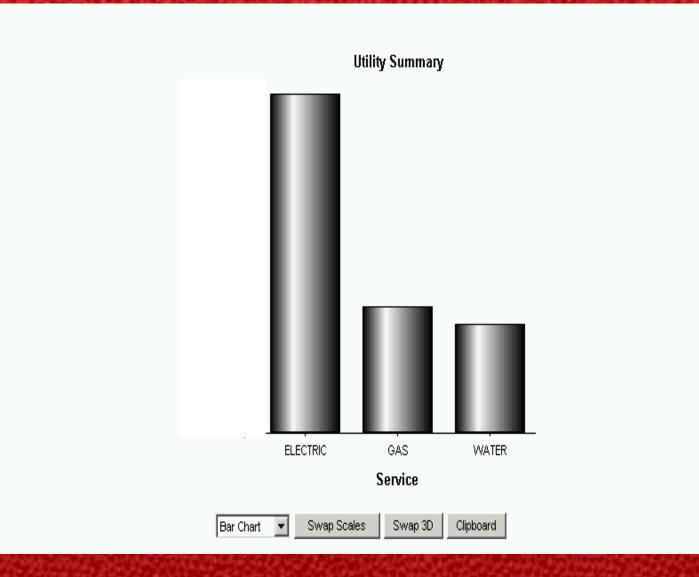
Learnings from EMIS project

- Evaluate your staffing needs
- Evaluate data availability and needs such as electronic VS hardcopy, internal VS external data
- Make friends with your IT department
- Keep management informed of setbacks
- Keep management informed of milestones
- Don't panic and don't give up

Example Reports...



Service Summary Graph



Bill Detail / Site Specific

General Information

Menu Reports Analysis Trends

Accounting Site Information

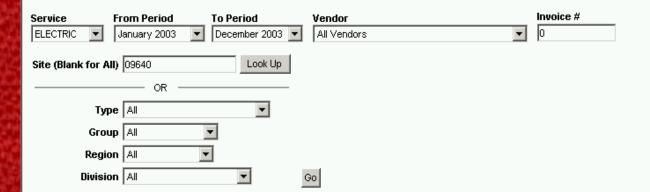
Options Update Custom



COCA-COLA ENTERPRISES PO BOX 723040 ATLANTA, GA 31139 2/24/2004

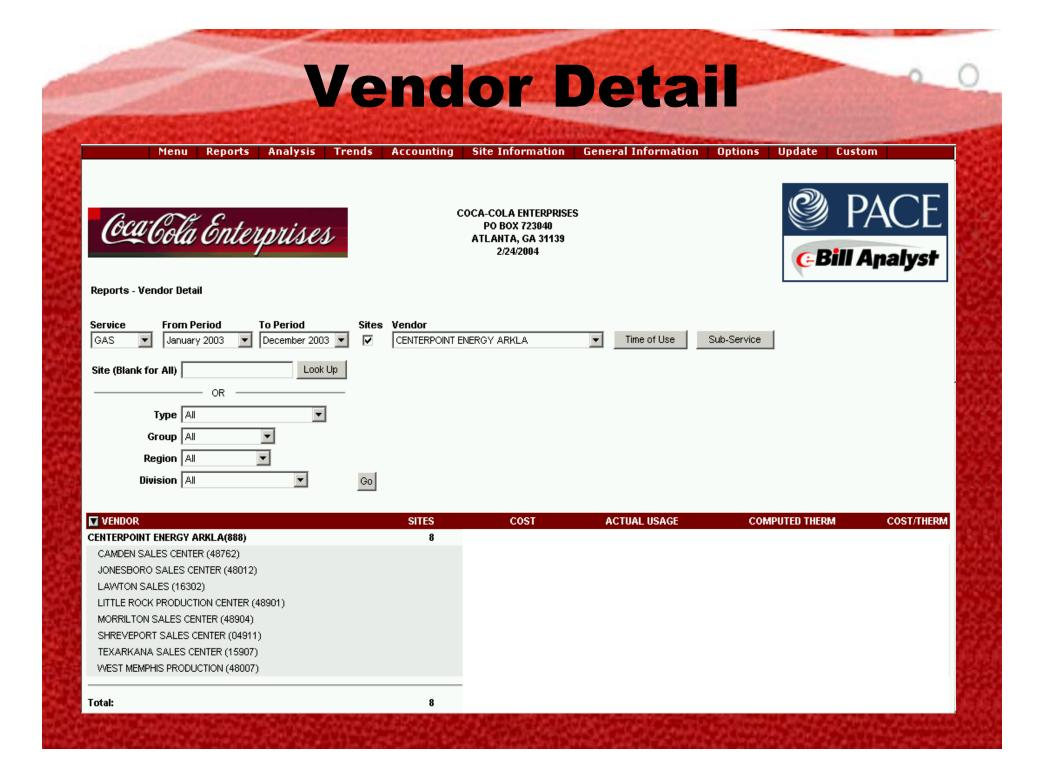


Reports - Bill Detail



	🔽 SITE #	SITE NAME	VENDOR	ACCOUNT	INVOICE #	BILL DATE	PERIOD	ELECTRIC	INVOICE AMOUNT	BAL FWD	
	09640	COLLEGE PARK PRODUCTION	CITY OF COLLEGE PARK	4027299000	462331	01/24/2003					
	09640	COLLEGE PARK PRODUCTION	CITY OF COLLEGE PARK	4027300500	462327	01/24/2003					
2	09640	COLLEGE PARK PRODUCTION	CITY OF COLLEGE PARK	4027301002	462322	01/24/2003					
73	09640	COLLEGE PARK PRODUCTION	CITY OF COLLEGE PARK	4027301500	462329	01/24/2003					
3:	09640	COLLEGE PARK PRODUCTION	CITY OF COLLEGE PARK	4027310001	462326	01/24/2003					
÷	09640	COLLEGE PARK PRODUCTION	CITY OF COLLEGE PARK	4027311500	462330	01/24/2003					
8	09640	COLLEGE PARK PRODUCTION	CITY OF COLLEGE PARK	4027312502	462325	01/24/2003					
	09640	COLLEGE PARK PRODUCTION	CITY OF COLLEGE PARK	4027312601	462324	01/24/2003					
	09640	COLLEGE PARK PRODUCTION	CITY OF COLLEGE PARK	4027312750	462328	01/24/2003					
¢.	09640	COLLEGE PARK PRODUCTION	CITY OF COLLEGE PARK	4027299000	494365	02/22/2003					

-					51	τε		De	ta				in the	
a concac	Menu	Reports	Analys	is Tre	nds Acc	ounting	Site In	formation	General	Informatio	n Options	Update	Custom	
(oca	:Cola	Ente	rpris	es			PO BO ATLANI	A ENTERPRISI DX 723040 (A, GA 31139 24/2004	ES			C) CB	PA ill Apa	in the second
eports - Si	te Detail													_
ervice Electric -	From Pe		To Period December		Group By Site	Time o	of Use	Sub-Service						
ite (Blank 1	for All) 210	38	l	.ook Up										
		- OR —												
	Type All			•										
	Group All													
	Region All		 	[Go									
SITE #		ITE							COST		KWH	KW	0	ostawn
038			A PRODUCTIO	N					0031		K Y Y I	KYY	- C	OG F/WWIT
ıtal:														



Benchmarking

Analysis - Benchmarking

Service From Period To Period
ELECTRIC 💌 January 2003 💌 December 2003 💌
Site (Blank for All)
OR
Type CCE PRODUCTION
Group All
Region All
Division All
· · · · · · · · · · · · · · · · · · ·
Benchmark Against
Site (Blank for Company Average) Type Grou
Look Up OR All V All
Measurement Type Return Amount
Cost/Usage Best 5 Number O Percent Go
SITE # SITE NAME
02216 NEEDHAM PRODUCTION

SITE	# SITE NAME	SITE VALUE	BENCHMARK VALUE	DIFFERENCE
0221	6 NEEDHAM PRODUCTION	\$		24
5340	00 TRUESDALE PACKAGING	\$		23
5402	22 INDIANAPOLIS PRODUCTION	\$		16
5002	21 EAGAN / EPC PRODUCTION	\$		12
4890	11 LITTLE ROCK PRODUCTION CENTER	\$		11

Region

Division

•

💌 All

Trends (Electric)

Trends - Usage

Service Electric 💌	Beginning Year 2003 💌	TOU All	V	Sub Service All Sub Services	V
Site (Blank for	AII)		Look Up		
	(DR			
1	(ype CCE PR	ODUCTION	•		
Gr	oup All				
Re	gion All	•			
Divi	sion All		•	Go	

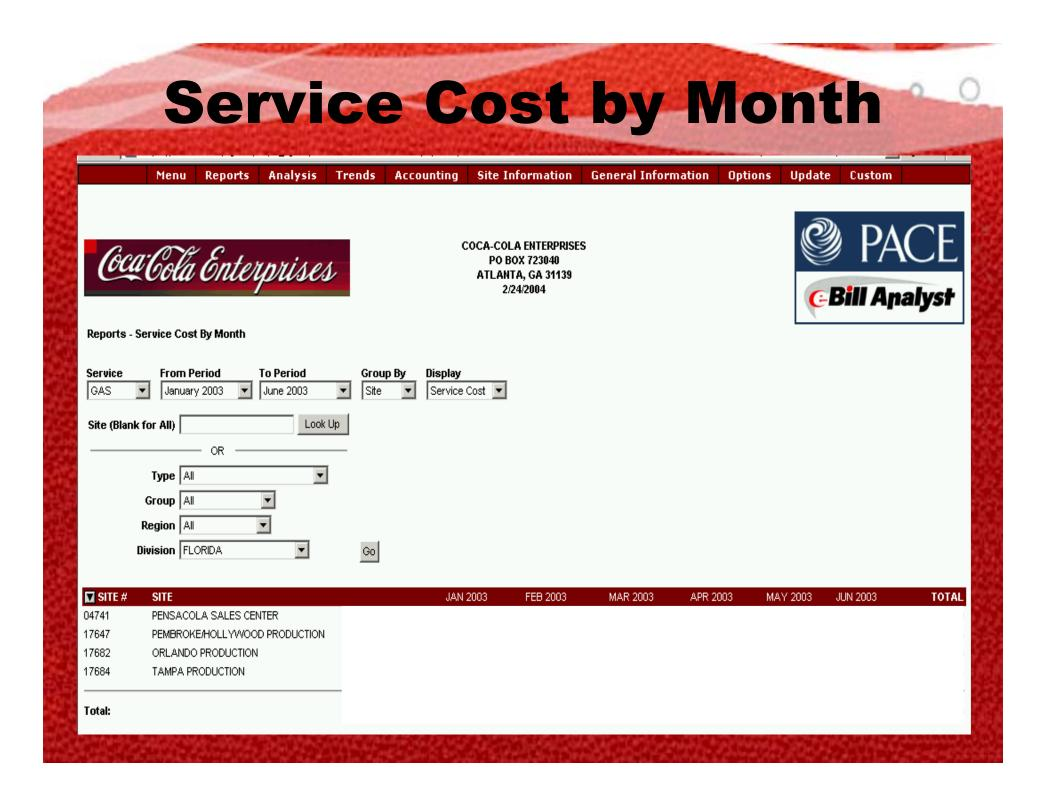
	КМН		KWH COST	
MONTH	2003	2004	2003	2004
January				ŧ.
February)
March)
April)
May)
June)
July)
August)
September)
October)
November)
December)
Total:				ŀ

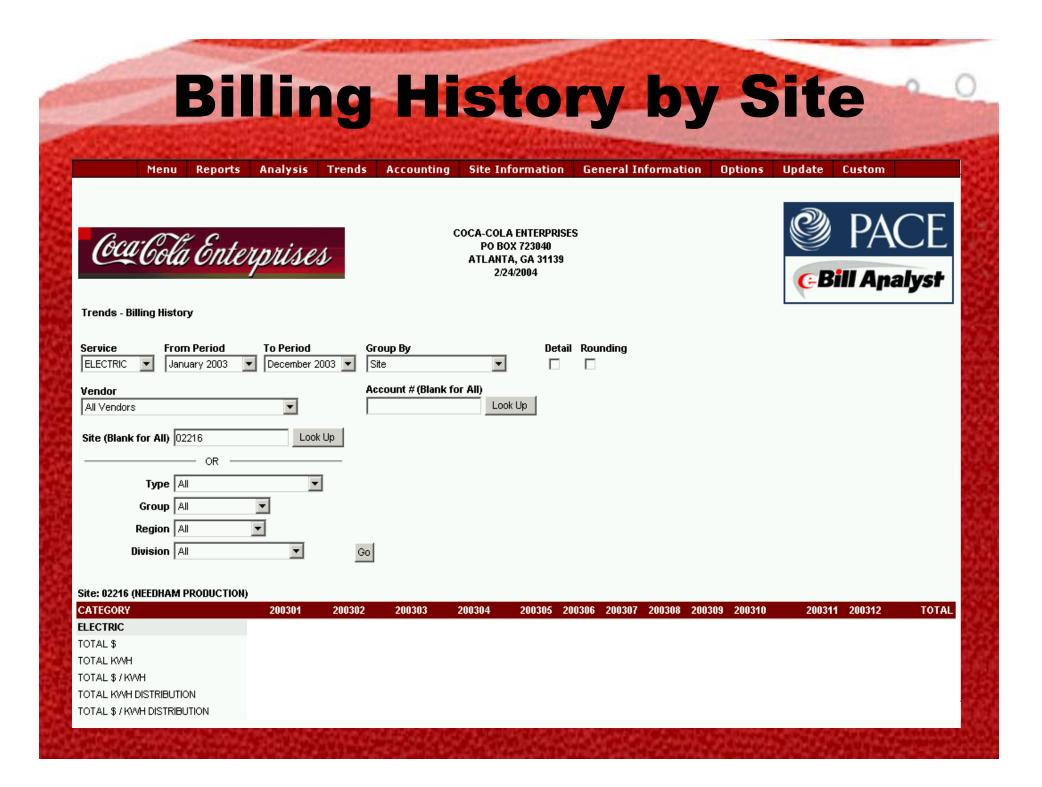
Trends (Gas)

Trends -	Usage
----------	-------

BeginningServiceYearTOUGAS2003All	Sub Service All Sub Services
Site (Blank for All)	Look Up
OR	
Type CCE PRODUCTION	v
Group All	
Region All	
Division All	Go

	THERM		THERM COST			
MONTH	2003	2004	2003	2004		
January				1		
February				1		
March				1		
April				1		
Мау				1		
June				1		
July				1		
August				1		
September				1		
October				1		
November				1		
December				1		
	-					
Total:				:		





Site Information

Menu Reports Analysis Trends

Accounting Sit

Site Information General Information

Update Custom

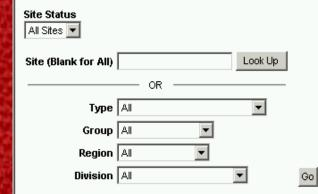
Options



COCA-COLA ENTERPRISES PO BOX 723040 ATLANTA, GA 31139 2/24/2004



Site Information - Name & Address



SITI	# SITE NAME	DELIVERY ADDRESS	CITY	STAT	e zip	CONTACT TELEPHONE FAX EMAIL
02206	WALTHAM COOLER SERVICE	80 2ND AVE	WALTHAM	MA	02451	
02213	BRAINTREE SALES CENTER	825 GRANITE ST	BRAINTREE	MA	02184	
02215	WESTBOROUGH SALES CENTER	2 SASSACUS DRIVE MAIN	WESTBORO	MA	01581	
02216	NEEDHAM PRODUCTION	9 B ST	NEEDHAM	MA	02494	
02221	ALBANY SALES CENTER	38 WAREHOUSE ROW	ALBANY	ΤX	12205	
02222	NAUGATUCK SALES CENTER	80 RADO DR	NAUGATUCK	CT	06770	
02223	GREENFIELD SALES CENTER	SILVIO CONTE DR	GREENFIELD	MA	01301	
02225	SYRACUSE SALES CENTER	298 FARRELL RD	SYRACUSE	NY	13209	
02226	EAST HARTFORD PRODUCTION	451 MAIN ST	EAST HARTFORD	СТ	06118	
02231	PITTSFIELD DOUBLE BOTTOM	71 DOWNING PARKWAY	PITTSFIELD	MA	01201	